From: VTA Board Secretary

Sent: Friday, November 13, 2020 3:58 PM

To: VTA Board of Directors

Subject: From VTA: BART FY 21 Budget and Service Plan Update Slide Deck

VTA Board of Directors:

Attached for your information and reference is BART's Fiscal Year 2021 Budget and Service Plan Update. This file contains four service scenarios (including associated headcount reductions) and the recommended service change (see slide 14). This slide deck will be presented at their Board meeting on Thursday, November 19 (Item #7.B on the agenda). To view the BART full agenda for November 19, please visit: https://bart.legistar.com/Calendar.aspx

Thank you.

Santa Clara Valley Transportation Authority Office of the Board Secretary 3331 North First Street, Building B San Jose, CA 95134-1927 Phone 408-321-5680

Board.secretary@vta.org



Solutions that move you



FY21 Budget and Service Plan Update

November 19, 2020



Executive Summary

Today's presentation will focus on several actions staff is undertaking to reduce costs in FY21 and beyond:

1. Update on 7-Point Plan progress

 Revised deficit projections for FY21 and FY22 will be provided in January, when additional information is available

2. Update on support function spending reductions

Staff continue to develop, analyze, and implement a variety of measures across the District

3. Discussion of service plans and five priorities presented at the last Board meeting

Reducing service will not lead to a balanced FY22 budget projection



BART's 7-Point Plan outlines a path to right size costs within the District

Process underway to right size costs with a structured, intentional approach

- Pursue efficiencies around contracting and other reductions to BART's non-labor budget
- 2 Continue hiring freeze; eliminate most current vacancies
- **3** Pursue retirement incentive program
- 4 Re-assign or re-train staff wherever possible to fill critical gaps created by departures
- 5 Fill critical capital budget vacancies with operating staff wherever possible
- 6 Load shed service dependent staff to capital projects to accelerate capital program delivery (dependent on service plan selected)
- Explore additional cost savings measures with labor partners and non-represented employees (if needed)



7-Point Plan Progress

Stages of 7 Point Plan

Will be discussed todayWill be discussed as plan progresses

FTEs affected	1 Districtwide efficiencies	Hiring freeze; vacancies	Retirement incentive program ¹	4 Re-assign or re-train staff	Critical/long-term capital budget vacancies	Accelerate capital program	7 Discussions with Labor
Operations	8	Remaining vacancies known after service plan selected	100 - 400	Determined after completion	after completion	Underway; additional load shedding	To be pursued if deficit
Support Functions	In progress	Up to 71	20 - 100	of Retirement Incentive Program	of Retirement Incentive Program	may be possible upon service plan finalization	remains after steps 1-6



¹ If approved

Support services are being vetted for cost saving opportunities and efficiencies

Procurement:
Process
improvements and value for money

HR

Initiatives	Savings opportunity (\$M)	Timeline to implementation
Streamline procurement process	0.8 – 1.0	12 to 18 months
Increased spending controls	0.8 – 1.0	6 to 9 months
Renegotiation of vendor contracts	0.5 – 1.0	6 to 9 months
Materials master contracting	1.0 – 2.0	6 to 12 months
Reduce third-party contracting	0.5 – 0.8	6 to 9 months
Consolidation of enterprise applications	TBD	6 to 9 months



Four service scenarios have been proposed for consideration

Current staffing level
Incremental change from above plan

Scenario name		Description	Train schedule ¹	Hours and stations ¹	
Curi	rent Staffing Level	FY21 Adopted Budget level	Currently running service plan shown in Scenario to scale back up to 15 minute headways and 11 p		
A	Current Service (as of Sept 14)	Maintain: Balanced approach to support essential workers while mitigating cost	30-min headways with 26 commute trips (8 inefficient round trips) 3-route on Sunday	9pm last dispatch	
В	Optimized Current Service	Maintain: Balanced approach with further refinement to better align to weekend ridership demand	30-min headways with 18 efficient commute direction trips Plus 3-route on weekends	9pm last dispatch	
C	Scenario B + Select Station Closures	Scale down: Targeted station closures to drive financial savings with low ridership and equity impact	30-minute headways with 18 efficient commute direction trips Plus 3-route on weekends	9pm last dispatch 8 station closures	
D	Scenario C + Weekend Shutdown	Scale down: Targeted system shutdowns to drive significant financial savings	30-minute headways with 18 efficient commute direction trips	9pm last dispatch 8 station closures Weekend close	

BART

¹ Changes made during the COVID-19 shelter-in-place order do not require an analysis under Title VI. Any permanent changes made would require a Title VI analysis.

Five priorities to balance tradeoffs in service modifications

Prioritization may change over different time horizons (e.g. 6 months, 12 months, 24 months)

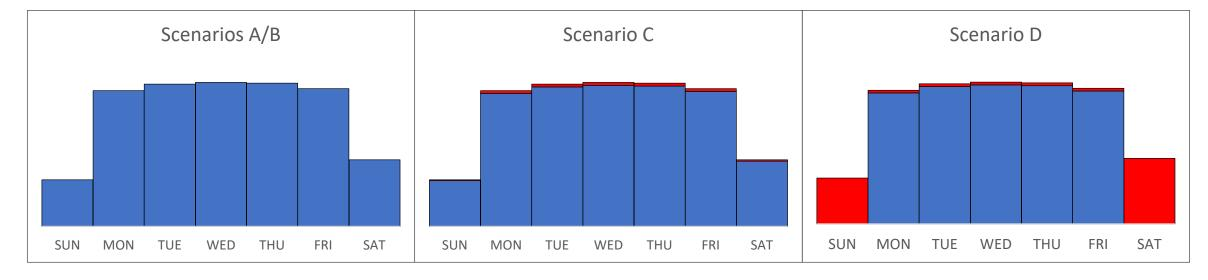
Priorities	Possible optimization	Metrics
Ridership	How can BART maximize resources to attract more riders as people return to work and make transportation decisions?	Number of current riders served
Financial	What service is the most cost effective for BART's limited budget while minimizing impacts to labor?	Operating expense Jobs impacted
Equity ¹	How can BART minimize impacts to protected populations?	Risk of equity impact
Capacity recovery	How responsive is the service plan in preserving the capability and expertise necessary to scale-up to assist in the economic recovery of the Bay Area as counties re-open and ridership potential grows?	Time required to fill critical roles, especially difficult to fill and certify positions
Health guidance	How well do service levels meet public health guidelines and aid in regaining confidence from riders and employers contemplating bringing workers back into the office?	Projected demand served within public health guidance thresholds



¹ Changes made during the COVID-19 shelter-in-place order do not require an analysis under Title VI. Any permanent changes made would require a Title VI analysis.

Ridership: Need to consider station usage and demand by day

Weeklong snapshot of current ridership



- Scenarios A and B are able to serve demand
- Station closure could result in a 2% reduction in ridership
 - Some but not all riders shift to other stations
- Weekend system closure could result in an additional 11% reduction in ridership



Financial: Each service scenario will reduce Operating Budget costs

Operating Budget Full Time Equivalent (FTE) change from FY21 budgeted level

Service Level	Operations	Non-Operations	Total
Pre-COVID: 15 min headways, commute trains, midnight close, SVBX	2,624 FTEs	1,030 FTEs	3,654 FTEs
FY21 Reduced Budget Funded Staffing Level	2,405 FTEs	931 FTEs	3,336 FTEs
A Current Service	-305	-110	-415
B Optimized Current Service	-339	-122	-461
Scenario B + Select Station Closures	-389	-136	-525
Scenario C + Weekend Shutdown		-210	-799

Per the 7-Point Plan, reductions will be made in the following order:





Vacancy

Load shed

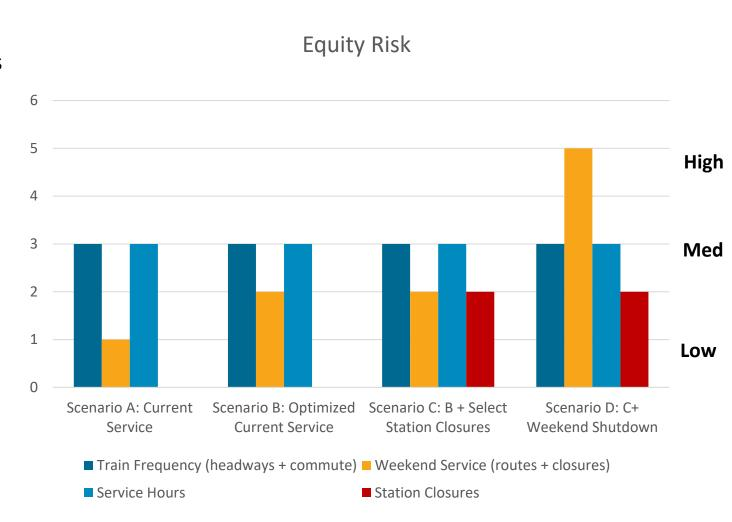


Other reductions



Equity: Anticipated level of risk associated with elements of the service scenarios

- Train Frequency (headways/commute trains): impacts to overall travel time and commute hours
 - Potential impacts due to schedule inflexibility
- Weekend Service (routes + closures): impacts to overall travel time and commute hours
 - Weekend ridership disproportionately low-income
- Service Hours (incl. last dispatch): impacts to transit access
 - Disproportionately low-income after 9pm and may have limited transportation alternatives
 - Saturday start (8am): impacts to transit access;
 weekend ridership disproportionately low-income
- Station Closures: impacts to travel time and station access
 - Stations have been evaluated for Title VI designation and rider transit dependence during the pandemic



Assumptions are based on most recent available data regarding travel patterns for Title VI protected populations (minority and low-income)

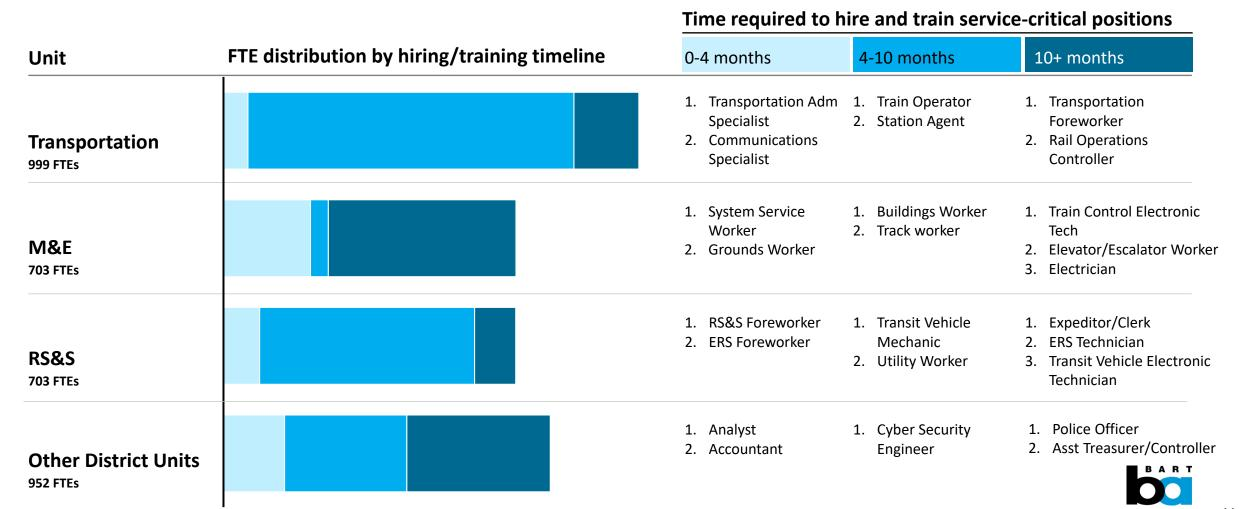


¹ Changes made during the COVID-19 shelter-in-place order do not require an analysis under Title VI. Any permanent changes made would require a Title VI analysis.

<u>Capacity Recovery</u>: Retaining positions that are difficult to fill and certify will be prioritized

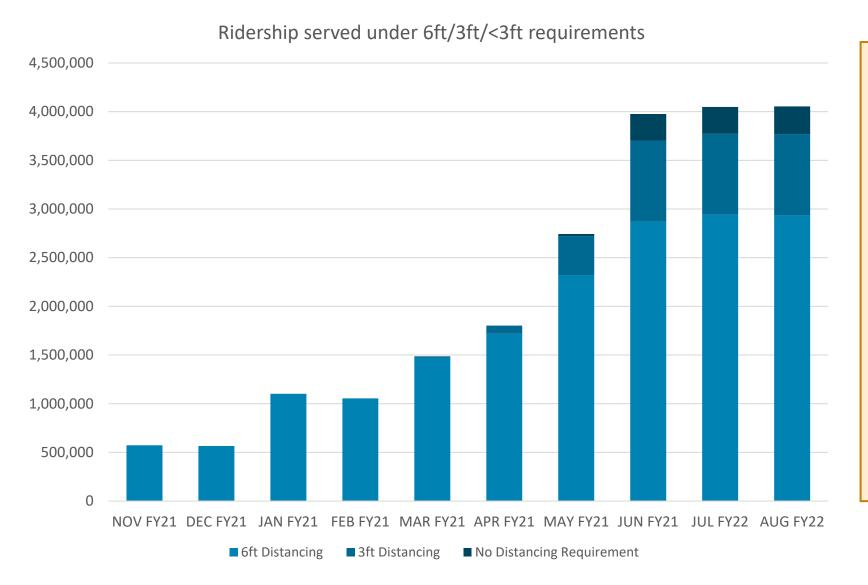
- Retirement Incentive Program will create vacancies in classifications with longer hiring and training timelines; upon confirmation, staff will prioritize backfills
- M&E and RS&S will load shed to meet capital program needs





Public Health Guidance: Performance Equivalent for All Scenarios

Low risk of crowding near term; reassessment required as ridership grows

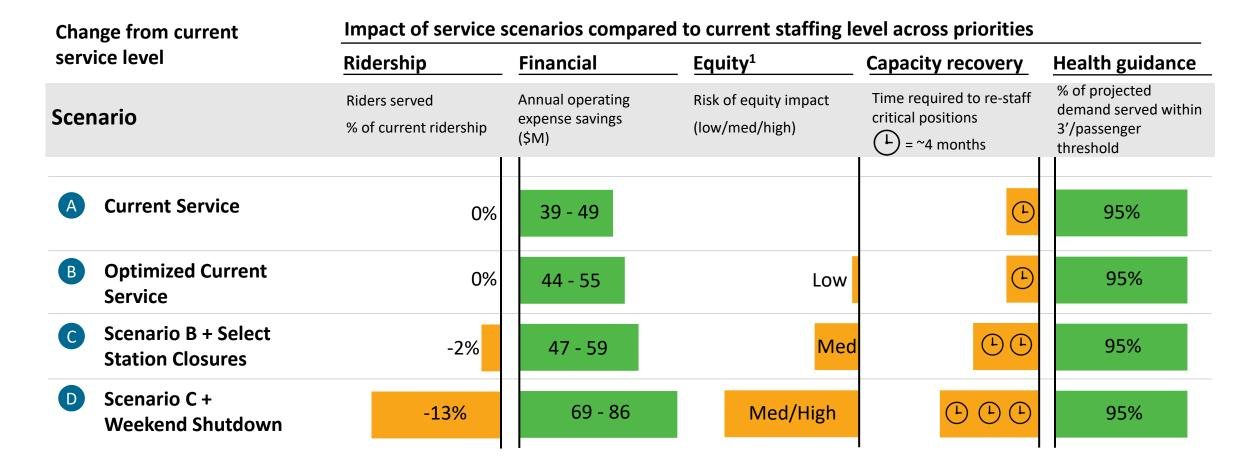


- Ridership growth to >40% of pre-COVID levels could result in peak loads of >60/car if pre-COVID peaking pattern returns
- Performance on this metric will be reevaluated on an ongoing basis, considering latest health guidance and revised ridership expectations
- If ridership surges, flexibility could be needed to meet health targets:
 - Plan assumes capacity to add up to 9 additional peak runs during AM/PM hours
 - Downtown employers may need to encourage variable work schedules, allowing passengers to shift travel times
 - Additional service adjustments may be considered



Each of the four service scenarios was evaluated for impact against BART's priorities







Scenario B allows service to meet projected demand

- ✓ Does not substantially reduce current service; some service flexibility retained
- ✓ Allows BART to capture significant financial savings
- Does not close stations or eliminate weekend service, minimizing the risk of equity impacts on protected populations
- Limits impacts on positions that take longer to hire and train
- Allows for compliance with public health guidance



^{*}February scheduled bid will be moved to March to align with Retirement Incentive Plan

Anticipated Budget Items in Coming Months:

December 3	January 2021	February 2021
Review FY21 Q1 Financial Report	FY21 and FY22 budget update	FY21 and FY22 budget update
		Possible Budget Revision
		FY22 budget development process kicks off